


Numbots has been designed for EYFS and KS1 children to help improve their fluency with numbers.





Logging In



Numbots can be accessed on different devices, just search in your app store for the app or online to use on a PC or laptop.





www.play.numbots.com



















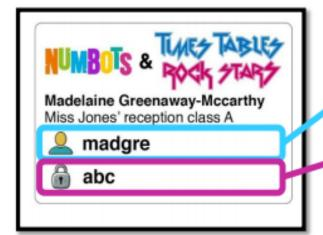


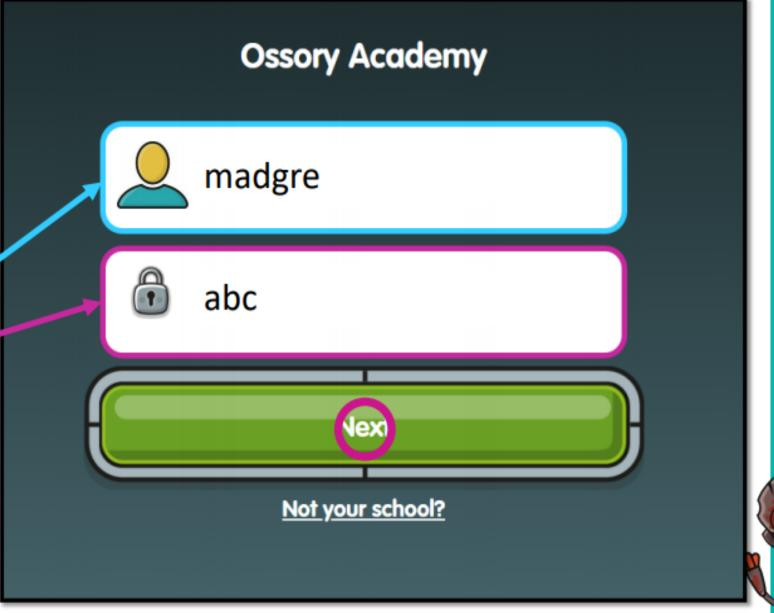


Type school name or postcode

Huntley C of E Primary
School
GL19 3EX

Example label











Step 1

Choose your Bot! There are 3 to choose from.



Step 2

Choose your
Bot name.
Once you have saved your

Please select player name!

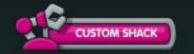
Select

choice, you cannot change it later.











Step 3



Click on Story to begin!



How many cogs in total?

2

Remember to press ENTER after you type your answer.







Let's take a closer look at **NUMBOIS**?









[Menu]

We all begin on Story mode.

Click Story now.







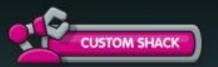
These are called Stages.
There are 18 Stages.



Next slide



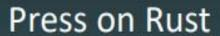








[Menu]

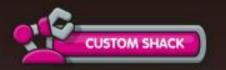














[Menu]

RUST

Press Level 1





RUST 1



How many cogs in total?

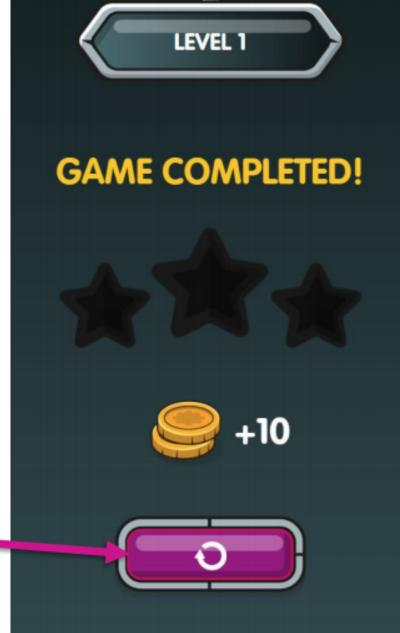
?



[Menu]

At the end of

the level you will Earn 2 or 3 stars see how many to unlock the stars you earn. Have another go.





40 coins \rightarrow 1 star



60 coins \rightarrow 2 stars




70 coins \rightarrow 3 stars





The green button will move you to the next level, the purple button will allow you to redo the level.













In every Stage, you earn parts to upgrade Rusty.






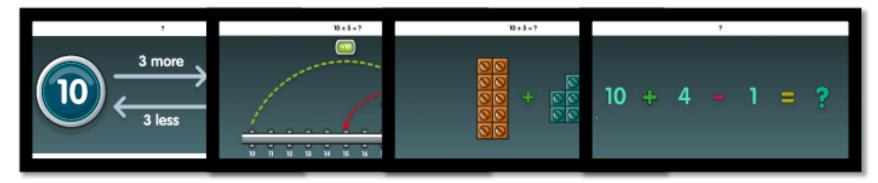


[Menu]

Here is
Rusty
upgrading at
the end of
each Stage.



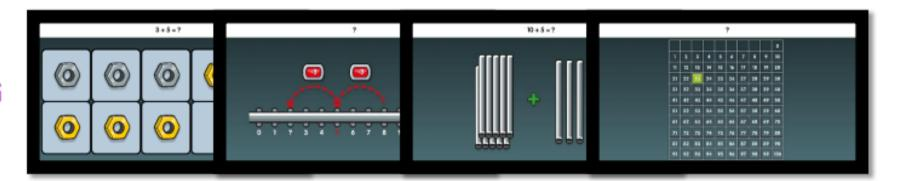
ADDING & SUBTRACTING



NUMBER BONDS



COUNTING







Why are we learning these things?







fun stuff!

Adding & subtracting

Number bonds

Counting









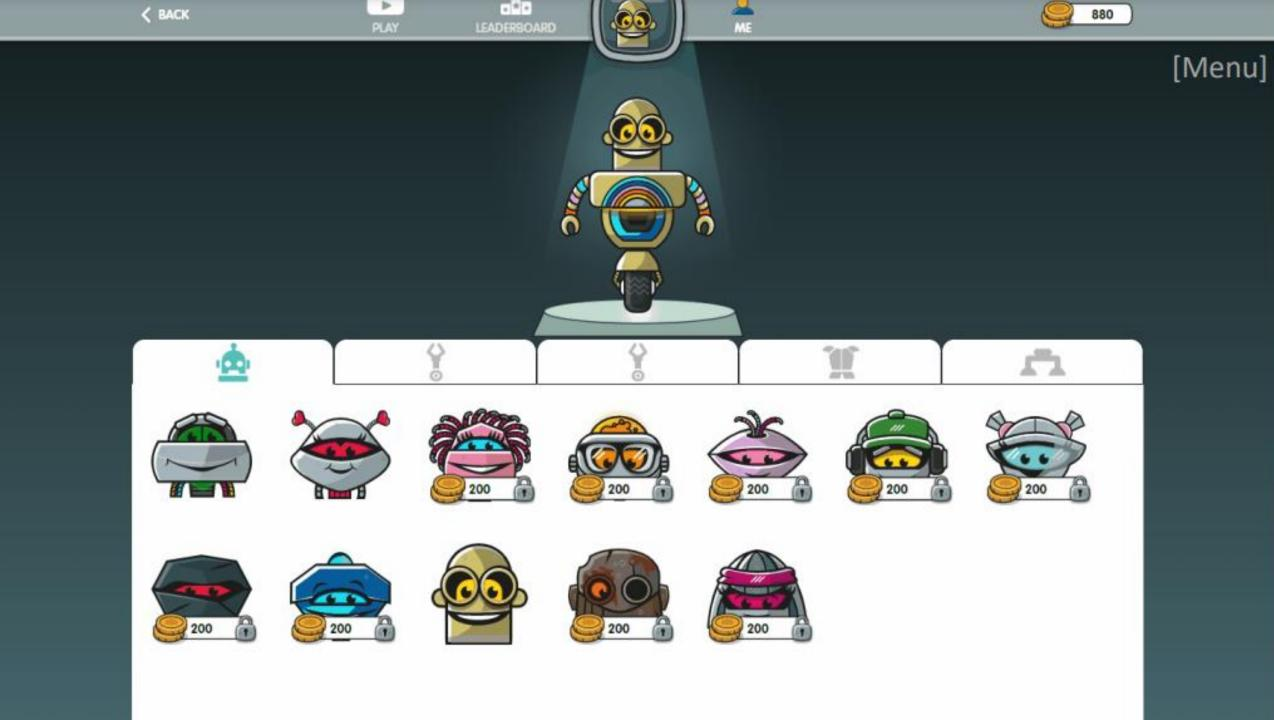


Badges









NUMBOIS

Helping you and Rusty to shine like a diamond!

